PROGRESSIVE

OFFICE FURNITURE















OFFICE FURNITURE CATALOGUE 2022



/ knoxfield

progressive corporate

PROGRESSIVE

Progressive Corporate Fitouts

Est. 1989

Progressive provide a total fitout service that will address all of your needs. We offer a project management service to provide you with peace of mind when you are renovating or moving into a new office.

- · Full key turn office fitouts · Design
- Project management
 Construction
- Electrical and data
 Plumbing
- · Floor coverings

Progressive Office Furniture

Providing the widest range of stocked commercial furniture in Australia.

We have professional experienced staff that will assist with the concept and design of your furniture and having our own manufacturing facilities allows us to be the most economical provider of quality furniture in Australia.

- Full 3D services available
- 5 and 10 year guarantees
- · Cost Effective
- · Tailor made design service



INDFX

CHAIRS	1	TABLI
· Ergonomic Task Chairs		. M
Industrial & Utility Chairs		C . ⟨Bc
· Mesh Chairs	4	· Co
· Meeting & Visitors Chairs	6	
Soft Seating	8	ACCE
· Commercial Lounges	10	< √ M
Executive Chairs	<>12<>	✓ · (Vi
· Management Chairs	14	· W
	7 7	· Di
DESKS	16	· Pr
· Commercial Desks & Accessories	<u> </u>	⟨
Office Desks	20	· Pa
· Executive Desks	24	2505
· Workstations / Workstation Systems	30	RECE
	40	· Re
STORAGE	40	CORP
· Fireproof Safes	40	CORP
· Rola Files Compactus / Lateral Files	42	
· Storage Cupboards	43	
· Lockers · · · · · · · · · · · · · · · · · · ·	44	
Filing Cabinets	454	MATE
		MATE
HOSPITALITY	46	· St
· Café Tables	46	Pr
· Café & Bistro Chairs	48	Fa

EX	
TABLES	50
Meeting and Visitor Tables	50
○ · Board Room Tables ○	52 < <
· Coffee Tables	55
ACCESSORIES	56
· Monitor Arms	56
· Visual Communication	58 \(\langle \)
· Whiteboards	59
· Dividers / Notice Boards	60
· Projection Screens	61
· Lecterns	61
· Partitions	62
RECEPTION	63
· Reception Desks	63
CORPORATE	68
· Soft Seating	<u> </u>
· Acoustics	74
MATERIAL SELECTION	76
· Standard Laminate	76
· Premium Laminate	² ⟨ 76 ⟨ ²
△· Fabric △ ⟨△ ⟨△ ⟨△ ⟨△ ⟨	< <u> 77</u>









ERGONOMIC CHAIRS

COMMERCIAL RANGE

Rated for heavy commercial use, these AUSTRALIAN MADE chairs are solid, ergonomic and most importantly, comfortable. These high quality chairs provide incredible value & performance. Our contract commercial range provides unparalleled comfort.

Indus **Ergonomic Chair**

- · Gas height adjustment
- · 3 level mechanism
- Full seat & back ergonomic adjustment
- Chrome 5 star base
- Choice of fabrics
- AF201 142 Certified











Miracle Maxi Ergonomic Chair

- · Incredibly comfortable
- · Large back and base
- · Memory foam for ultimate comfort
- Fully ergonomic
- 3 level mechanism
- Choice of fabrics
- Priced in fabric 1







Thames Ergonomic Chair

- Gas height adjustment
- High back
- · 3 level mechanism
- Full seat & back ergonomic adjustment
- Choice of fabrics
- · AF201 142 Certified







Severn **Ergonomic Chair**

- Gas height adjustment
- Medium back
- · 3 level mechanism
- Full seat & back ergonomic adjustment
- Choice of fabrics





Tigris Ergonomic Chair

- Gas height adjustment
- Medium back
- 3 level mechanism
- Seat & back tilt adjustment
- Choice of fabrics









Fern **Ergonomic Chair**

- · Fully ergonomic
- · 3 level mechanism
- Black fabric









ERGONOMIC CHAIRS

MANAGEMENT TASK CHAIRS

It is important to provide ergonomic support at all times. Our Ergonomic Management Chairs have been designed to provide a larger seat and back, plus body hugging sculptured foam, to provide the ultimate in comfort and support. Coupled with our floating tension back, these are the best in the industry.





Hilton Air Chair

- · 3 lever mechanism
- · Air adjustable lumbar support
- · Adjustable arms
- · Available in navy, black and charcoal







Alison Chair

- · Sculptured back
- · Unique Stitching
- · Generous moulded foam seat & back
- · 3 lever mechanism
- · Fully ergonomic
- · Choice of fabrics









- · Gas height adjustable
- · 3 lever mechanism
- · Available in a range of vinyl polyurethane colours
- · Seat & back ergonomic adjustments









Tyrone Executive Ergonomic Chair

- · Exceptional support that moulds with you
- · Curved moulded seat foam
- Synchronised mechanism
- Adjustable lumbar





\$79

\$89



Chair Mat Clear

A safer, notched stud design ensures your mat grips better and won't pierce carpet.

For Carpets

· Small – 1210 x 910mm

· Large - 1320 x 1120mm

Save your Carpet!!

\$69 414020 \$79

For Hardfloors

· Small - 1220 x 915mm

· Large - 1340 x 1140mm

Protect your Floorboards

Adjustable Arms available for all chairs



INDUSTRIAL & BEAM SEATING

Tough, durable heavy commercial grade seating made for the toughest environment. Designed for use in either laboratory or assembly application, all components are of the highest quality, ensuring years of trouble free service. All polyurethane surfaces are both chemical and tear resistant.

Kappa Drafting Chair

- · Gas height adjustable
- · Padded vinyl or fabric seat
- Fully ergonomic with back & base tilt
- Castors or glides on five way base
- Choice of fabrics or vinyl





Mesh Drafting Chair

- · Heavy duty construction
- · Pressure locking castors
- · Ergonomic mechanism
- · 3 lever mechanism
- Polished base
- · Available in any fabric
- Priced in fabric 1



\$459 400014F1

P.U. Drafting ChairGas height adjustable

- Polyurethane seat & back for industrial applications
- · Fully Ergonomic
- · Castors or glides



\$406

rial



Stool / Stand Aid















\$318



Typist Stool

Beam Seating

Perfect for public spaces. Both of these ranges offer total flexibility, allowing for multiple configurations.



Barwon Beam Seat

The Barwon range is economical and constructed for heavy commercial use.

· Available in fabric or vinyl

2 seat **\$850**

3 seat **\$939**

4 seat \$979

Contact us to discuss your needs to design the perfect solution.

Cooper Beam Seat

This is the ultimate in commercial beam seating. Affording a huge range of options including:

- Polished aluminium arms
- Side tables
- Levelling feet
- Huge range of materials to choose from





MESH CHAIRS

K Series Executive Mesh Chairs

A modern task chair blending human movements and sustainability.

- Free floating multi locking synchronised mechanism
- · Adjustable height and arms
- · Anti-shock spring
- · Fully adjustable lumbar support
- · Seat slide









Trinity Range

A fully featured chair.

- Fully ergonomic4 lever mechanism
- · Seat slide
- · Full tilt lock
- · Adjustable ratchet mesh back
- · Adjustable arms



Medium Back with arms and plastic base

\$469

406540





Tribute Range

Sleek, stylish and comfortable.

- Weight activated synchronised mechanism
- · Adjustable ratchet mesh back
- · Adjustable arms





406544





MESH CHAIRS

Slim 2 Chair

Slim lines define this range, combined with fully functioning mechanism.

- Italian made
- · Perfect for clerical or board room use
- · Low base 5 star or high arch 5 star options
- Available in
 Black mesh / Black frame or
 Grey mesh / White frame











Venice Chair

Comfortable and slim construction combined with a sublime mechanism.

- Donati multi lock mechanism
- Fully adjustable arms
- · Lumbar support
- · Moulded foam
- · Seat slide







24/7 Control Chair

Designed for 24 hour 7 day use in control rooms, providing superior ergonomics and comfort.

- $\cdot \ \ \text{Synchronised mechanism}$
- · Adjustable head rest
- · Independent back adjustment
- · 6 leg aluminium base







Fabric

\$2,145

MEETING & VISITOR CHAIRS

Volga Chair

Italian designed swivel visitors chair.

- · High density foam
- Rated to 130kg
- Available in Red or Charcoal fabric





Elb Visitors Chair

Italian design featuring

- · Cold cured foam
- · Solid steel construction
- · Available in any fabric or vinyl
- Priced in fabric 1









Berdon Chair · High density foam

- Available in beech or black frame
- · Available in any fabric
- · Priced in fabric 1





Jenifer Visitors Chair

- · Beautiful and comfortable
- · Mesh back
- · Chrome frame
- · Available in any fabric
- · Priced in fabric 1











Kat Visitors Chair

- Comfortable seat & back
- · Chrome frame
- · Available in any fabric
- · Priced in fabric 1



\$219

Murray Visitor Chair

- · Mesh back
- · Chrome sled base
- · Padded seat
- · Available in any fabric
- · Priced in Fabric 1





Tiber Visitor Chair

- · Fully upholstered
- · Slim line
- Stackable
- · Available in any fabric
- · Priced in Fabric 1





IEETING & VISITOR CHAIRS

Practical, durable and value for money best sums up these chairs. All chairs meet our stringent design criteria and represent an excellent investment. This range will provide years of reliable service at prices that are hard to beat. These heavy duty chairs all come with a warranty to ensure your peace of mind.



A Stack Chairs

- · Flexible & durable
- · Stacks up to 30
- · Comfortable
- · Seat pad can be upholstered in any fabric
- · Linkable

FREE trolley with every 38 chairs ordered





stacking trolley \$135 408506

Rod Chair

- Stackable
- Chrome frame
- · Choice of fabrics and colours















Meteor Visitors Chair

· The perfect companion to the mesh range

Black Fabric Seat

Fabric Colour Choice

4 Legs - 408383

Memphis Visitors Chair

- · New square back
- · Chrome frame
- · Stackable
- 5 year warranty
- · Available in any fabric · Priced in fabric 1



With Arms 408452F1

SOFT SEATING

Relax Tub

Contemporaryn looks combined with sublime comfort. The Relax tub is perfect for your reception and waiting room needs.

- Bonded leather
- Available in White, Black or Red









- · Gas lift and swivel
- · Available in Red or Charcoal

\$458 Tub 410010





- · 4 leg frame
- · Solid steel internal construction
- · Available in sled or swivel base
- · Available in your choice of fabric
- · Priced in fabric 1



Meuse Chair

- · Timber legs
- · Steel frame construction
- · High density foam
- · Available in your choice of fabric
- · Priced in fabric 1





Ems Chair

- · Solid rod base
- · High density foam
- · Available in Red or Charcoal fabric
- · Other fabrics available P.O.A.





SOFT SEATING

Bligh Chair

- Black polyurethane
- Versatile reception seating
- Spring and webbing seat



Rhine Bench

- · Clever edge angle allows for multiple configurations
- Solid frame with webbing to base
- Available in your choice of fabric







Bench T Range

The Bench T range is a versatile seating system which provides many potential configurations.



\$499



\$549

No limit to configuration **Bench T Back rest** \$199



Arc Cube

- Modular linking
- Solid timber frame
- Moulded foam
- Choice of fabrics
- 600D x 720W x 410Hmm



- Round timber frame
- Moulded seat foam
- Stainless steel feet

Redeem Stool

- Choice of fabrics
- 600W x 420Hmm



Break Out Cubes

Soft and inviting, casual meeting or recreation stools.

- 450 x 450 x 450mm
- Available in any colour

Individual Price 400050F1



Shape Cube

- Flexible seating
- Moulded foam
- 2 height options
- Solid timber frame
- Choice of fabrics
- 600D x 600W x 410Hmm



Individual Price 400062F1

· 600D x 400W x 400Hmm

COMMERCIAL LOUNGES

Dover Commercial Lounge

Contemporary styling with features expected in a quality leather lounge suite. Manufactured to exacting standards the Dover range will complement any décor and will offer years of trouble free service.

- · Fully webbed back
- · Black polyurethane
- · Loose cushions

1 Seater

810W x 820H x 660Dmm


2 Seater

1370W x 820H x 660Dmm

3 Seater

1960W x 820H x 660Dmm







412084





Cuba Lounge

A high quality lounge made with Australian hardwood frame and steel base.

 Available in a choice of fabrics (Priced in Fabric 1)

1 Seater

920W x 760H x 700Dmm

2 Seater

1500W x 760H x 700Dmm

3 Seater

2020W x 760H x 700Dmm













Everest Lounge

- · Commercial lounge setting
- Available in any fabric (Priced in fabric 1)
- · Solid timber construction
- · Spring webbing support
- · Loose cushions

1 Seater - $830W \times 830D \times 750Hmm$

2 Seater - 1400W x 830D x 750Hmm

3 Seater - 1960W x 830D x 750Hmm













COMMERCIAL LOUNGES

Missouri Lounge

Quality stainless steel construction featuring solid timber inner frame and high density foam.

 Black polyurethane robust material

> \$645 1 Seater 412040

\$999

3 Seater 412042



Jamison Lounge

Perfect solution to break up areas and allow for privacy and sound attenuation.

- · Available in high back or low back
- · Any colour and configuration
- All priced in fabric 1



Single seat 900W x 750D x 1350Hmm

\$1,895

2 seater 1500W x 750D x 1350Hmm

\$2,520

3 seater 2000W x 750D x 1350Hmm

\$3,175

Beni Lounge

Unique curved lines set this lounge apart. Australian Made offering you a choice of fabrics and finishes.





Low back

\$1,090





High back



EXECUTIVE CHAIRS

LOUIS RANGE

Simply elegant. Design and practicable application have merged with our Australis range. The latest foam and mechanism technologies are fused in this stylish new design.







Features

- · Adjustable seat height
- · Adjustable weight tension
- · Chrome base
- · Adjustable seat slide
- · Synchronised mechanism
- · Adjustable arms
- Available in all fabrics





High Back





Medium Back



ORCHID RANGE

A perfectly contoured chair designed and made in Australia.

Features

- · Fully synchronised mechanism
- · Adjustable arms
- · Polished alloy base
- Adjustable weight tension control
- · Saddle seat
- Available in all fabrics





High Back









Medium Back



EXECUTIVE CHAIRS

OCEAN RANGE

Australian Made quality executive chairs with exceptional ergonomics.

Features

- Gas height adjustment
- Tilt angle adjustment
- 3 position knee tilt
- Alloy base and arms
- Available in all fabrics



High Back



Medium Back







Visitors

CONCERTO RANGE

New and exciting combination of timber arms with torsion metal support. Luxurious leather combined with high density foam providing excellent posture.

Features

- Black leather
- Gas lift
- Tilt and lock



High Back

\$698



Medium Back

\$651

408999



AIM THICK PAD

This new addition to the Aim Plus series adds another level of style and superior comfort.

- High quality leather
- Chrome spider base
- Knee tilt mechanism
- Sleek chrome arms





High Back

406514



Medium Back

406516



Visitors

408516

MANAGEMENT CHAIRS

MANAGEMENT CHAIRS

Our latest range of management chairs have been built on the foundation of style, comfort, functionality, durability and good looks. Our dedicated design team worked diligently on assembling the finest range of high quality management chairs available in the market place. The entire range can be defined by the latest Synchronised mechanism technology used throughout, whilst employing the highest quality components. This was done without compromise, still maintaining our competitive edge on price.

Plush Range

- · Latest Italian design
- · Generous size
- 5 point multi locking
- · Real leather



High Back



406286





AIM PLUS

This classic range of chairs provides a timeless and contemporary style of comfort and appeal.

Features

- · High quality
- Gas lift / lockable knee tilt mechanism









49

\$499

4099

Niagra Range

- · Superb Comfort
- High quality polyurethane material
- · Synchronised mechanism
- · Polished aluminium base









High Back



MANAGEMENT CHAIRS

Rome Range

- Contemporary design
- Knee tilt mechanism with 4 lock positions
- Fully adjustable height and tilt
- Black Italian leather

High Back









Medium Back

\$699

Seattle Range

- Synchronised mechanism lockable in 3 positions
- Black polyurethane material
- Gas height adjustable

High Back







\$299



BOARDROOM CHAIRS

A stylish yet functional range of chairs specifically designed to complement a wide range of Boardroom and Meeting room furniture.

Reward Meeting Chair

- 2 position tilt lock mechanism
- Height adjustable



KO Chair

Heavy duty quality chair offering full ergonomics

· Lumbar adjustment

3 lever mechanism

Height adjustable arms



Sutherland Meeting Chair

- Perfect for the boardroom
- Available in any fabric



COMMERCIAL DESKS

H1 RANGE

The H1 range has been designed to introduce a cost effective executive range with differentiated style.

- EO Board white 200 laminate
- Brushed aluminium continuous kickers
- Brushed aluminium desk modesty panel
- 2 metal cable caps included for desk
- Locks on all cupboards



H1 Desk

1500W x 800D x 725Hmm

1800W x 800D x 725Hmm

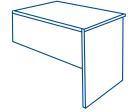
2100W x 800D x 725Hmm

\$399

H1 Return

900W x 600D x 725Hmm

\$159





H1 3 Drawer Mobile Pedestal \$199





900W x 450D x 900Hmm

H1 Bookcase 1800

900W x 450D x 1800Hmm



\$389

900W x 450D x 900Hmm

H1 Hinged Door Cupboard 1800

900W x 450D x 1800Hmm



H1 Hinged Door Cupboard 900

\$335

\$499



H1 Open Back Buffet Hutch

900W x 320D x 900Hmm

COMMERCIAL DESKS

This quality range combines both practicality and style at the right price. Manufactured with the latest technology utilising 25mm tops and sides for strength, durability and proudly AUSTRALIAN MADE. Easy clean surfaces that are scratch resistant will ensure your investment will look good for years to come. Available in any combination of laminate colours as listed allowing you to personalise your work space.

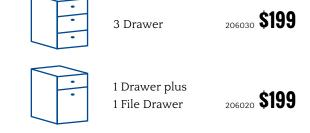


Desks	Width	Depth	Heigh	nt
	1200	600	720	200040 \$314
	1500	750	720	200050 \$367
Add a Bow front to your desk	1500	900	720	200060 \$369
	1800	750	720	200090 \$386
	1800	900	720	200100 \$386
Add \$82	2100	900	720	200120 \$477
Reception Hob				
	1800	300	400	209020 \$292

Desks Returns

Empty	Width 900	Depth 450	A011
	1200	600	204080 \$255

Fixed Pedestals with metal runners



Bulb End Conference Desk

- Available in all our standard colours
- Bulb in or bulb out
- Available in all laminates

2100 x 750mm Ø 900mm

2400 x 750mm Ø 1050mm

2100 x 900mm Ø 1200mm

2400 x 900mm Ø 1200mm

\$596 \$606 \$677



P-End in





HANDLES

Choice of handles for our complete Commercial range "No cost option"











CABLE HOLE PLUGS

Ports available for all commercial desks to suit your cable management needs.





COMMERCIAL ACCESSORIES

Superior quality and design are hallmarks of our range of storage and filing products. Designed to withstand the rigours of the modern office, these products are proudly AUSTRALIAN MADE. Available in all standard laminate colours they will blend beautifully with new or existing furniture in your office.

Mobile Pedestals

- On commercial grade castors
- Metal runners for high use environments
- All standard laminate colours
- Fifth wheel to prevent over balancing on file drawers
- Locks for pedestals add \$59
- 650H x 470W x 460Dmm





2 Drawer File



3 Drawer



4 Drawer



Typist

2 Door 4 Drawer Buffet

- Other sizes available
- Lock option
- 1 adjustable shelf
- 720H x 1800W x 450Dmm
- Available in all standard colours







- Stylish suspension filing units to match your furniture
- Available in all standard colours
- 2 Drawers 670H x 470W x 560Dmm

3 Drawers - 970H x 470W x 560Dmm

\$626

4 Drawers - 1270H x 470W x 560Dmm Lock available add \$59





From

\$426

Mobile Utility Cabinet

- Perfect for copier, fax or printer
- Mounted on 6 commercial castors
- 2 doors complete with adjustable shelf
- 725H x 900W x 600Dmm
- Available in all standard colours



\$690

306020





Buffet 720mm high

These are desk height and match your existing furniture

- Adjustable shelf
- Available in all standard colours
- 720Hmm x 450Dmm
- Locks available add \$59
- 900mm long **\$524**
- 1200mm long **\$579**
- 1500mm long **\$683**

1800mm long From

Buffet 900mm high

The additional height of the 900 buffet allows you to stand up 2 complete rows of books or binders to maximise your use of space.

- Adjustable shelf
- Available in all standard colours
- 900Hmm x 450Dmm
- Locks available add \$59



900mm long

1200mm long **\$636**


1500mm long **\$753**

1800mm long **\$785**

COMMERCIAL ACCESSORIES

Superior quality and design are hallmarks of our range of Storage and Filing products. Designed to withstand the rigours of the modern office these products are proudly AUSTRALIAN MADE. Available in standard laminate colours they will blend beautifully

with new or existing furniture in your office.



x 320Dmm

\$308

x 320Dmm

S365

x 320Dmm

\$420

900H x 900W · 1200H x 900W · 1500H x 900W · 1800H x 900W x 320Dmm

S441



INCREASE YOUR WORK SURFACE STORAGE BY ADDING A HUTCH TO YOUR DESK OR BUFFET



Desk Hutch

- Adjustable shelves
- Available to suit all desks
- 1075H x 1500W x 320Dmm

1075H x 1800W x 320Dmm

\$486

\$543 302070



Buffet Hutch

- Adjustable shelves
- Available to suit all buffets
- 1075H x 1500W x 320Dmm

1075H x 1800W x 320Dmm



\$486

\$543



1/2 Door Storage Unit

- For maximising your office storage
- Available in all standard colours
- 1800H x 900W x 450Dmm





2 Door Storage Cabinets

- Complete with 4 adjustable shelves
- Available in all standard colours
- 1800H x 900W x 450Dmm







Coat Cupboard

- Comes with shelf
- Available in all standard colours
- 1800H x 600W x 450Dmm



Dromana Range

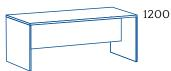
Looking for the best value quality product on the Australian market? Look no further as you will be impressed with the Dromana range. Manufactured using 25mm Eastern Beech tops over 25mm bases these units have been finished with matching high impact edging for heavy commercial uses with an easy clean surface that is scratch resistant.

- **Features** Roller metal runners to all drawers 25mm top & 25mm sides
 - Sturdy, durable construction
 - · Locks to drawers
- Available in Beech/Ironstone, White/Ironstone and Tawny





Desks Width



Depth Height

600

725 Beech/Ironstone 200600

1500 750 725

Beech/Ironstone 200602 White/Ironstone 200604 Tawny 200606

\$269 1800 900 725

Beech/Ironstone 200608 White/Ironstone 200610 Tawny 200612

Mobile Pedestals

Mobile 2 drawer / 1 file

- Roller metal runners
- Fifth wheel to prevent over balancing
- Complete with locks

Beech/Ironstone 206144 White 206146

Tawny 206148



Desks Returns Width Depth Height



900 550 725

Beech/Ironstone 204000 White/Ironstone 204001 Tawny 204002



Fixed Pedestals

Fixed 3 drawer pedestal

Roller metal runners

\$165

Beech/Ironstone 206040 White 206042 Tawny 206044











Roller metal runners

Fixed 1 drawer / 1 file pedestal

Beech/Ironstone 206050 White 206052

Tawny 206054

The Dromana range has been extended to provide a total range of companion pieces to fully fit out your office.

Boardroom Table

2400W x 1200D x 720Hmm



Round Meeting Table



900W x 720Hmm Beech/Ironstone 212060 White/Ironstone 212062 Tawny 212064

1200W x 720Hmm Beech/Ironstone 212070 White/Ironstone 212072 Tawny 212074



Sliding Door Buffet

White/Ironstone 210022

Tawny 210024

1800W x 450D x 720Hmm

Beech/Ironstone 300100 White/Ironstone 300102 Tawny 300104

\$449

\$399 1500W x 450D x 720Hmm Beech/Ironstone 300110 White/Ironstone 300112 Tawny 300114



Bookcase Hutch

1800W x 315D x 1080Hmm

Beech/Ironstone 302182 White/Ironstone 302184 Tawny 302186

\$299 1500W x 315D x 1080Hmm Beech/Ironstone 302192 White/Ironstone 302194 Tawny 302196



Pigeon Hole Hutch

1800W x 380D x 1080Hmm \$535

Beech/Ironstone 302202 White/Ironstone 302204 Tawny 302206

> (Credenza not included)





Full Door Cupboard

900W x 450D x 1800Hmm

Beech/Ironstone 306040 White/Ironstone 306042 Tawny 306044



1/2 Door Storage Unit

900W x 450D x 1800Hmm

Beech/Ironstone 306050 White/Ironstone 306052 Tawny 306054



Bookcase Hutch

900W x 315D x 1800Hmm Beech/Ironstone 304150 White/Ironstone 304152 Tawny 304154

900W x 315D x 1200Hmm

Beech/Ironstone 304160 White/Ironstone 304162 Tawny 304164

Linewood Range

This commercial range of desk solutions provide a full package of quality components to fitout your office needs. Quality full 25mm allover construction.





Bow Front Desk 2100W x 900/730D x 720Hmm	\$390 ₂₀₀₈₅₈
Round Table 900mm Diameter	\$299 ₂₁₂₀₃₀
4 Drawer Filing Cabinet	\$525 310075
1/2 Door Storage Unit 900W x 400D x 1800Hmm	\$459 306018
Full Door Cupboard · Lockable 900W x 400D x 1800Hmm	\$499 306009
Bookcase 900W x 320D x 1800Hmm	\$299 304122
Bookcase Hutch 1500W x 320D x 1070Hmm	\$349 302173

Desks	Width	Depth	Height	
	1500 1800	750 900	725 725	\$269 200022 \$299 200024
Desks Returns	Width	Depth	Height	
	900	550	725	\$149 204010
Mobile Pedestals				

\$349 302174

\$399 ₃₀₀₃₉₇ \$449 ₃₀₀₄₀₂



Fixed 3 drawer pedestal

Complete with locks

Mobile 2 drawer / 1 fileRoller metal runnersFifth wheel to prevent over balancing

· Roller metal runners

\$165 206009

\$249

206140



1 File Drawer

Fixed 1 drawer / 1 file pedestal

Roller metal runners

\$165 206011

Buffet

· Lockable

1800W x 320D x 1070Hmm

1500W x 450D x 725Hmm

1800W x 450D x 725Hmm



MAKALU RANGE

Desk

1500W x 750D x 725Hmm

Desk

1800W x 900D x 725Hmm

900W x 600D x 725Hmm

\$245

\$295

200002

\$179 200403 **Fixed Pedestal**

3 drawers

Fixed Pedestal

1 drawer / 1 file

1/2 Door Storage Cabinet

1800H x 900W x 320Dmm

Full Door Storage Cabinet

1800H x 900W x 320Dmm

Bookcase

\$155

206000

\$155

\$498

306080

206001

1800H x 900W x 320Dmm

Buffet (2 Sliding doors)

1800W x 720H x 450Dmm

\$499

\$555

\$325

304050

306082

VERSATILITY DESKING RANGE

These complete packages are high quality Australian Made products designed to give you years of service.

· Can be tailored to your specific needs and colours









Versatility Package 1

Includes

- Workstation
- Mobile pedestal
- CPU mobile
- Hutch

2100W x 600D / 1800W x 700D x 2100Hmm





Versatility Package 2

Includes

- Desk
- Mobile pedestal
- CPU mobile
- Hutch

2100W x 700D x 2100Hmm





Versatility Package 3

Includes

- Desk
- Mobile pedestal
 - CPU mobile
- Hutch

1500W x 700D x 2100Hmm



Fitzroy Desk

This stylish desk combines executive looks with ergonomical design. Finished with Linewood, this desk is compatible with the full range of Linewood accessories.

· White gloss doors with soft closing drawers



ESQUIRE RANGE

This executive setting is totally customisable.

- Australian tops provide your choice of colour, plus you can have contrasting edge finishes.
- · Desk frame is 750mm deep and can be 1800-2100mm wide
- · Return frame is 600mm deep and can be 900-1200 wide

\$629
(As pictured)

Package includes - 1800 x 750mm Desk 900 x 600mm Return Modesty panel Esquire Frame (No top) 1800-2100W \times 750Dmm

Esquire Return (No top) 900-1200W x 750Dmm **\$135**

Esquire Modesty Panel 1400W x 750Dmm

\$20002 **\$59** 820004

\$229

Laminate Tops Price dependant on the size requested.





CATALYST EXECUTIVE ELECTRONIC DESK

Our electric height adjustable Catalyst desk provides an activity based solution for an executive range.

- · Electronic height adjustable work surface 660 1310mm high
- · 120kg capacity
- · Desk length adjustable 1900 2300mm
- · Desk width 800mm
- · Return 1800L x 550D mm
- Full range of accessory furniture available









Linewood L/H 200290L Linewood R/H 200290R Tawny L/H 200292L Tawny R/H 200292R

\$2,199

Price Includes Return

BEAUMARIS DESK

This beautifully designed desk is available in any of our laminates with an optional polished stainless steel base or black finish. It also has a full range of commercial companion pieces available.







Corner Workstation

(1500W x 750D) x (1500W x 750D) x 725Hmm

(1800W x 750D) x (1800W x 750D) x 725Hmm

\$1,395

\$1,450

Straight Desk

1800W x 750D x 725Hmm

\$795

2100W x 750D x 725Hmm



FLEMINGTON DESK

The Flemington desk is a complete package, incorporating a one drawer/one file storage and return. Available in our full range of laminates. It also has a full range of commercial companion pieces available.







(2100W x 900D) x (2000W x 550D) x 725Hmm

(2400W x 900D) x (2000W x 550D) x 725Hmm





BRIGHTON RANGE

This stunning new wedge inspired range of furniture is exclusive to Progressive and has been designed to make a statement. The Brighton range has been elegantly crafted to provide an effective work space solution for the modern office. Being Australian made we can complement your office with any tailor-made pieces you require.

Features: · 33mm top

- · Sharknose edge
- · Wedge modesty panel available in any sprayed colour for individuality
- Complete set includes pedestal with 2 drawers / 1 file plus a full cupboard return with 4 drawers and tower computer holder.





A - Brighton Desk Set

- Desk including 2 drawer/1 file pedestal
- 2100W x 2040D x 730H mm

Return

- CPU holder
- 3 drawers
- Sliding door cupboard

\$2,589

B- Brighton 1200mm round table on 5 star metal base

\$394 212010B

C- Brighton 1/2 Glass cupboard 1000W x 480D x 1800H mm

\$1,836 306312

D- Brighton sliding door buffet

\$951

NORTHCOTE DESK

This complete desk set includes a return and is compatible with our full range of commercial accessories. We can produce in any of our standard laminates.









EXECUTIVE TIMBER VENEER

TIGER EXECUTIVE TIMBER VENEER

Our beautiful range of Tiger veneer features the latest in European design, coupled with superb quality.

Features:

- · Real zebrano timber veneer
- · Soft close door mechanism
- · Shark nose edging



A - Tiger Straight Desk and Buffet ReturnComplete with cable management 1950W x 1850D x 750Hmm



B- Tiger Buffet 4 Doors4 opening doors
1244W x 425D x 1750Hmm











EXECUTIVE TIMBER VENEER

Tiger Board Table

Complete with cable tray 3000W x 1200D x 750Hmm





Tiger Round Meeting Table

900W x 900D x 725Hmm



PORTLAND RANGE

Modern shark nose finish over MDF laminate, available in a light walnut over white.

Portland Desk

1800W x 800D x 750Hmm





Portland Desk & Buffet Return 1950W x 1850D x 750Hmm



WORKSTATIONS

LUNAR DESK AND RETURN

New generation desking utilising latest technology with 25mm tops and sides. Proudly AUSTRALIAN MADE these stylish units are available in a large choice of colours allowing you to personalise your work space. Made for the modern executive these units are scratch resistant and have easy to clean surfaces

- 2400W x 900D x 720Hmm curved desk
- · 1500W x 600D x 700Hmm return
- · 1 filing and 2 personal drawers
- · 1 open door cupboard
- Pull out keyboard
- · Available in all standard laminate colours











Manufactured to exacting standards this Dromana workstation will please you with its excellent design and quality. Utilising quality materials and the latest manufacturing processes this fully featured workstation is as easy to use as it is on the eye.

1800L x 750D / 1800L x 600D mm



Left Hand

Beech/Ironstone 202300L White/Ironstone 202302L Tawny 202304L Right Hand

Beech/Ironstone 202300R White/Ironstone 202302R Tawny 202304R



COMMERCIAL WORKSTATION

Manufactured in AUSTRALIA to suit the tough demands of the busy, modern office this functional range has been developed with a budget in mind without sacrificing quality.

Ergonomic & Economical

· 2mm high impact edges

25mm construction

· Available in all standard colours



1800 x 1800 x 750Dmm

2100 x 1800 x 750Dmm **\$806**


2100 x 2100 x 750Dmm \$863

(Adjustable keyboards available add \$98.00)



/bespoke solutions

Progressive provide full key turn solutions for your office fit out needs.



Full Service Provides


- + Electrical
- + Data
- + Communication
- + Design & Installation
- 2/ 3/ 4/ 5/
- 1/ Height adjust solutions
- 2/ Bespoke tailored product
- 3/ Call centres
- 4/ Height adjust solutions
- 5/ Ambience workstation custom top

ADJUSTABLE HEIGHT WORKSTATIONS

VIRTUE RANGE

The Virtue premium height adjustable range of desking is not only Stylish and well refined, it is super flexible and accommodates a wide range of different workstation solutions for the modern office. Integrating seamlessly with a full colour palette of locally produced tops, this range is available in black, white and silver powder coat and has a full complement of bracketry to afford a wide variety of screen and soft wiring options.

- · AFRDI certification
- · Weight rated 125kg
- · Multi stage programmable controller
- · Ultra-Quiet operation
- · Individual leg driven motors
- · 10-year Warranty
- · Sensor driven anti-collision mechanism
- · Standard T leg configuration telescope design for increased stability
- · Integrated screen bracket mounts
- · Black, White or Silver frame
- · Huge range of colours & styles available for the tops
- · 630mm-1275mm Height range
- Desktop sizes from 1200W 2100W x 750D mm



Safety Collision Avoidance System

Safeguards and avoid injuries.













Single Desk Workstations - dual motor



ADJUSTABLE HEIGHT WORKSTATIONS



3 Way 120 degree Workstations - triple motor

Configurations can include Fixed Height One Side



90 degree Workstations - triple motor



Back to Back Workstations - quad motor

AMBIENCE RANGE

Quality at an affordable price.

- · Single motor
- · 70kg desktop load
- · Programmable desk heights
- · White 25mm tops

From

\$729

Frame

\$550

Add a top...

Top - 1650 x 700mm

\$159

Top - 1800 x 700mm

\$169



WORKSTATION SYSTEMS

CYCLE LEG SYSTEM

Simple, elegant lines which can help open up an office environment. Can be configured in any combination.





HOOP LEG SYSTEM

Progressive design, construct and install screens and all related services to provide a fully project managed service.

All four screen systems can provide for

- · unlimited configuration and sizes
- · your choice of colours
- · data & power ducting choices
- · glazing panels
- storage solutions
- adjustable height work surface options
- can integrate with our Flinders desking for versatility

SCREEN HUNG SYSTEM

Allows for privacy in a busy environment.





WORKSTATION SYSTEMS



Full Height Screen System

The full height range is available in any configuration/size or colour.

- Wider screens allows for longer cable runs requiring fewer power poles
- Can accept Cat 6 data without special fittings
- Provides all the features of the 50mm system



FORMATION WORKSTATIONS

Using genuine beech timber legs this contemporary workstation range provides a warm ambience to the office.

- · Available in a range of sizes
- Single, double or corner workstation configuration
- Huge range of screen options available







Eco Panel

Sound absorbing panels available in many shapes and colours.



Perspex Dividers

Providing a light and elegant look.



Corner Screens

Perfect for privacy near walk ways.



Catalyst Accessory Drawer

Designed for height adjustable work surfaces to provide convenient storage. Available in your choice of laminate.



WORKSTATION SYSTEMS

AMBIENCE RANGE

Designed with versatility in mind our Ambience range offers unlimited possibilities in colour and configuration.

- · Arctic white frame 50mm square
- Our in-house team of designers will work with you to tailor a solution for your needs.





Customise your Ambience – We can offer any frame powder coat finish, top colour or size to suit you individual look.



Workstations





Catalyst Desk Caddy

- · Solid steel construction
- · Sleek lockable tambour door
- · Adjustable shelf



SYSTEM 165 WORKSTATIONS

SYSTEM 165 WORKSTATIONS

Providing a unique and stylish solution for integrated workstations and desking situations where quality and economy are paramount. Its unique design enables easy installation and future reconfiguration as company needs change.



- Exceptionally competitive pricing
- Quick ship lead times
- 25mm solid Parchment tops
- All screens made from pinnable material
- 30mm Acoustic screens to limit noise transmission
- Trill grey fabric screens with aluminium extrusion surround and adjustable feet
- Variety of cable management options including beamcable management
- Extensive range of configurations



Type C

C leg (workstation NO modesty with beam) 1650W x 1650L x 700Dmm



Type E

C Leg (1250Hmm screen mounted) 4 seat 1650W x 1650L x 700Dmm



4 x 900265 4 x 800105 1 x 800110



Type G

C Leg (1500Hmm screen mounted) 4 seat 1650W x 1650L x 700Dmm



Type D

C leg Cluster of 4 (inc wave screens) 1650W x 1650L x 700Dmm

per station screen included

4 x 900260

4 x 900525



C Leg + Beam (1250mm H) 4 seat **Heavy Duty**

1650W x 1650L x 700Dmm

per station screen included

\$599

4 x 900260 4 x 800105 1 x 800110

Additional Support provided by beams ensures that you can guarantee the structural integrity of this product under any circumstances. The Beams also provide for cable management.

Tyne H

C Leg + Beam (1500mm H) 4 seat **Heavy Duty**

1650W x 1650L x 700Dmm



\$649

4 x 900260 4 x 800125 1 x 800130



Additional Support provided by beams ensures that you can guarantee the structural integrity of this product under any circumstances. The Beams also provide for cable management.

SYSTEM 165 ACCESSORIES

C leg (Straight desk with modesty) 1650W x 700Dmm

Desktop Mounted Screens

Our Desk top mounted screens are compatible with any 1650mm Desk



Alu Desk screen Kit 1200W x 800Hmm Adjustable height (screen only)









Alu Desk mounted wave screen 1650W x 500Hmm screen Kit



165 Mobile Pedestal

2 drawer and 1 file configuration Designed specifically for our System 165, incorporating a 5th wheel to prevent over balancing, complete with lock.







165 Shelf Kit

\$75

800166



900W X 305Dmm



165 Whiteboard



600W x 300Dmm

800162



165 Magazine Holder





Soft wiring is a versatile, effective, plug-and-play solution that saves time, increases safety and accommodates future rewiring changes. The pre-terminated cables and matching sockets easily snap together to ensure a flexible, fast and secure fit-out. We provide a wide range of Soft wiring solutions.

Wireless Charging



Under Desk Basket

Helipad Quantum Inline Wireless Module Integrates into Athena & Zeus above-desk Power Rails Compatible with wireless charging enabled devices Consolidate many services in a single module.



Ouantum Boost 80mm Wireless

Standard colours White (WT) and Black (BK) Simply fits into an 80mm circular cut-out, the Boost Pad delivers convenient cable-free charging to all wireless-enabled devices.

Soft wired Power Rails & AV





SW18 Quad auto switched power module & **SW18 Inline USB Charge Module.**

Standard colours White (WT) and Black (BK)



SW18 Series Audio Visual modules

A range of Audio/Visual accessories that can be used in our Soft wiring systems

Desktop Power Rails





Athena Power Rail

Options include Auto switched GPO outlets, provisions for Data, USB charging and is complete with 500mm lead, L3T piece and desk mounting brackets. Standard colours White (WT) and Black (BK)



Premier Power Rail

Options include Auto switched GPO outlets, provisions for Data, USB charging and is complete with 500mm lead, L3T piece and desk mounting brackets.

Standard colours White (WT) and Black (BK)

In Desk Power



Automatic Power Dock

Light sensor prevents closure of lid when in operation. Auto switched GPO outlets, provisions for Data, and HDMI. Complete with 3PIN lead & mounting brackets.





Power Dock 1

Options include Auto switched GPO outlets, provisions for Data Complete with 3m / 3 pin starter lead, L3T piece and desk mounting brackets. Alternative options are available.

Cable Reticulation



A range of dual & single tier cable management trays ensures neat cable reticulation.

Available in Silver (SL) or White (W)



Options include Auto switched GPO outlets, provisions for Data. Complete with 500mm lead, L3T piece and desk mounting brackets.



A range of cable umbilicals are available.

Available in range of profiles & colours.

MAILROOM STORAGE CABINETS

Mailroom Cupboard

- · Strong metal 20 compartment pigeon hole unit
- · Sliding door buffet
- 215mm ledge for mail sorting
- Huge storage for paper & consumables
- Available in all standard colours

1720H x 1040W x 600Dmm

\$824

S399

\$599







Archive Rack System

· Free standing industrial steel construction

Silver grey powder coat

· 2000H x 450Dmm

15 Boxes (1080mm W) 30 Boxes (1800mm W)

· Lock complete with keys . 48 Key Cabinet

\$599

Esselte Key Cabinets

- · Steel construction
- · 20 Key Cabinet

S119

S89

· Beige only



Metal Pigeon Hole Units

20 Compartment

· 920H x 1040W x 390D

40 Compartment

· 1800H x 1040W x 390D

Each compartment is

- · 155H x 254W x 375D
- · Graphite powdercoat

FIRE RESISTANT STORAGE & FILING

FIRE RESISTANT FILING CABINETS

The Diplomat Fire Resistant Filing Cabinet will play an important role in keeping your valuable documents and personal belongings safe and sound from a sudden fire or pilfering. All fire resistant filing cabinets and safes come with a 12 month warranty on parts.

Diplomat Fire Resistant Filing Cabinet

- · 1 Hr Fire Rated in compliance with NT Fire OIT SP
- · Designed for commercial use
- · Digital lock on top drawer locks all drawers
- · Drawers can be locked individually
- · Drawers individually insulated against fire
- · Available in 2 & 4 drawer only
- · Available in grey only

4 Drawer Digital - 266kg

· 1466H x 528W x 675Dmm





2 Drawer Digital - 145kg

· 782H x 528W x 675Dmm



Delivery & Installation P.O.A.



FIRE RESISTANT SAFES

FIRE RESISTANT SAFES

Being distributors for safes, we can provide a huge range of safes, from the units shown below to large data or drug safes. All safes come with a Battery operated digital lock and an override code facility. We can advise you on your needs and arrange delivery and installation covering the entire Lord range. Contact us for a consultant to take you through the range.

Data Safe

- · 1 Hr Fire Rated
- · Separate internal door with handle
- · Seals out dust & heat
- · 1 x removable shelf
- · 522H x 404Wx 440Dmm
- · 65kg





Home / Office Safes

- · 1Hr Fire Rated
- · Electric lock
- · 2 bolt holes in bottom for securing to floor
- · Ideal for home or office cash
- · Ideal for small to medium commercial use
- · Most popular home safe range
- · Drawers and shelves available
- · 420H x 352W x 433Dmm



Cash Deposit Safe

- Pull down door for cash drops
- · Bolt holes for floor mounting
- · Digital lock on main door
- Lockable internal cash cupboard
- · 762H x 508W x 508Dmm
- · 85kg





Digital Lock Key Safe

- · High security
- · 64 Keys
- · 364H x 344W x 135Dmm







Touchscreen Safe

Perfect for piece of mind

- · Electric lock
- · Fire rated to 1 hour
- · 360H x 412W x 363Dmm



Fire Rated Document Cabinet

Ideal for Lever arch and books

- · Fire rated to 1 hour
- · High security lock
- 3 Adjustable shelves & 2 drawers
- · 1685H x 1126W x 700Dmm
- · 540kg

(Other sizes available)

\$3,999



THE ULTIMATE STORAGE SOLUTION

ROLA FILE - THE ULTIMATE STORAGE SOLUTION

Is space an issue? You can double your storage capacity and halve the floor space with an Rola File. This is a cost and space effective way to create a versatile storage system for an efficient and highly organised work environment. To complete your ultimate storage solution choose from the large variety of accessories below.





Feature Benefits

- · Equal to 15 four drawer filing cabinets
- Quality Endorsed Company certified by the internationally recognised standard AS/NZS ISO9001
- Available in various heights, widths and lengths
- Each module is driven by 4 load supporting wheels and 4 Anti-Tilt wheels
- · Modules can be made mobile or static
- · Add-on to your Rola File at ANYTIME
- · Height adjustable mobile base to accommodate unlevel flooring
- Floor track is pre-fabricated, and fully welded which requires no prior floor preparations
- · Price excludes delivery & installation

2560W x 1010W x 2320Dmm



\$3,950

21.6 linear metres

6 levels per bay

Complete unit!

TAMBOUR DOOR ACCESSORIES (Also available for ROLA FILE)

Customise your storage unit to suit your personal requirements. Choose from a large variety of accessories that are available to accommodate many types of filing systems. Create pigeonholes, CD /DVD storage, shelf space, lateral or front to back files, roll out shelves and more.

Multi-media Drawer





Roll - Out Filing Frame



From

\$198 315600A, B, C, D, E, F

Shelves



From

\$39315601A, B, C, D, E, F each

Roll - Out Reference Shelf



From

\$198315604A, B, C, D, E, F

Wire Filing Rack



From

\$35

THE ULTIMATE STORAGE SOLUTION

TAMBOUR DOOR CUPBOARDS

The Tambour Door cupboard range offers 8 different sized models in 12 standard colours with 4 door colour options. It is a great way of storing & filing almost anything. With a large variety of accessory options you are able to stow it all neatly and efficiently. With its retracting style doors the Tambour can be put almost anywhere without taking up the unnecessary space that other 'Swing-door' type cupboards do.

Feature Benefits

- Fold away doors for narrow aisles to maximise space
- · Ergonomic storage system
- · Durable Polypropylene reinforced slat doors
- · Full range of accessories
- · Fire safe non-toxic slats

680H x 900W x 500Dmm

· Adjustable feet for un-even surfaces

•	1020H x 900W x 500Dmm	3033
	1340H x 900W x 500Dmm	\$999 308035
•	1980H x 900W x 500Dmm	\$1, 299
	680H x 1200W x 500Dmm	\$ 899
	1020H x 1200W x 500Dmm	\$ 999 308042
	1340H x 1200W x 500Dmm	\$1,099
	1980H x 1200W x 500Dmm	\$1,399 308045



LATERAL FILING CABINETS

This range of Lateral filing cabinets creates a 'modern-office' look using swan neck handles. Our lateral filing cabinet is fitted with an Antitilt Safety System that will only allow one (1) drawer to be opened at a time, eliminating the event of a 'tip-over'.



Feature Benefits

- $\cdot\,\,$ All Steel construction
- Heavy duty full extension Ball Bearing runners
- Anti-tilt
- · File 'Front to Back' or 'Left to Right'
- · Adjustable feet for un-even surfaces
- Available in 12 colours

2 Drawer \$749 • 690H x 900W x 480Dmm

3 Drawer \$999

· 1020H x 900W x 480Dmm

4 Drawer \$1,099 • 1320H x 900W x 486Dmm

STORAGE & FILING

PROGRESSIVE PREMIUM LOCKERS

We have a full range of lockers available. Choose from a large range of personal lockers in either the slim line or wide body design. These lockers have a high security locking system and a flush underbody to avoid scuffing and provide added security. Available as one, two, three or four door units complete with ventilation slots and separate locks and compartments. Lockers are available in 12 colours.



Wide Body

1840H x 380W x 460Dmm

3 doors 1 door 4 doors

2 doors











Slim Line

1840H x 305W x 460Dmm

\$297 1 door

2 doors

Catalyst Locker

1800H x 305W x 460Dmm

2 doors **\$239** · Graphite only

4 doors 1 door

STORAGE/UTILITY CUPBOARDS

Cupboards come standard with a 3 point door locking system. Fully welded construction and shelves are adjustable in 75mm increments with no clips or screws required. Doors are fitted with an internal Quad fold reinforcement, and a flush mounted ergonomic handle.









3 doors

4 doors







Wardrobe

- · Available in all colours
- **SC21**
- · Adjustable shelving (4) + base
- · Available in 12 colours

308030

1840H x 900W x 460Dmm 2100H x 900W x 460Dmm

SC18

- Adjustable shelving (3) + base
- · Available in 12 colours

1840H x 900W x 460Dmm

Catalyst Storage Stationery Cupboard

· Graphite only

1850H x 905W x 460Dmm

· Adjustable shelving (3) + base

1025H x 905W x 460Dmm

· Adjustable shelving (2) + base

S319

S265 308192

FILING SYSTEMS

Verticlamps (Pack of 6)

308200

\$468 A1

В1

A0

\$504



Vertiplan Plan Storage Trolley

- Strong & reliable
- Economical plan storage
- Fitted with castors
- Black metal frame





TROLLEY VPCT AO/B1





FILING SYSTEMS

MOBILE PEDESTAL RANGE

The new range of mobile pedestals is both practical and stylish and available in our 12 local colours.

Feature Benefits

- · File drawers with ball bearing runners
- · All steel construction
- · Fits under standard desk
- · Australian made





600H x 390W x 500D



206244



PM₂ 650H x 390W x 500D



206246

CATALYST FILING CABINETS

- · Heavy duty runners
- · Anti-tilt drawer system
- · High grade steel construction
- · Now available in white, black, silver & grey, graphite finish



2 Drawer 715H x 460W x 620D



3 Drawer 1015H x 460W x 620D



4 Drawer 1310H x 460W x 620D







3 Drawer Lateral File 1010H x 900W x 460D

\$569





Catalyst Desk Caddy

- White satin powdercoat
- · 3 drawer & tambour door
- 570H x 1050W x 460Dmm



830020 Left 830018 Right



Catalyst Mobile Pedestal

- · White powdercoat
- · 3 drawers



Catalyst Tambour Door Cupboard

- · Graphite ripple
- · 1800H x 1000W x 460Dmm



Suspension Files

- · Cabinet Files Green
- · Box of 50
- · Complete with tabs & inserts



CAFÉ TABLES






Our range of tops are available in these standard colours.



Travertine



Anthracite

Walnut



Red



Marble



Light Beech

Table Tops

- · Solid and waterproof
- · 9 colours to choose from

Gentas Resin Moulded Table Top

Seamless, wear, heat and high impact resistant surface. Hygienic and easy to clean.

Indoor/Outdoor

Rectangular

Note: Only light finishes should be placed in direct sunlight.

Round

· 600mm

\$131

· 800mm

\$161

· 1200 x 800mm \$280 Square

· 600mm \$144

· 700mm \$168

· 800mm \$193



Astoria 4 Base

Adjustable feet.

\$163

217038

Aluminium with weights,

to suit 600 to 800mm tops.

· 700mm \$149



Astoria Twin Base

Aluminium with weights, to suit 1200 to 800mm tops. Adjustable feet.

S245 217040



Condor 50 Base

Heavy duty stainless steel base, 500mm diameter base, to suit 700 x 1000mm tops.



Bistro 4 Base

Black cast iron base. to suit 600 to 800mm tops. Adjustable feet.

\$198 217046



Discus Base

Black cast iron base. to suit 600 to 800mm tops. Adjustable feet.

\$199 217048



Titan Folding Base

Aluminium, to suit 600 to 800mm tops. Folding mechanism. Adjustable feet.

\$233

COMMERCIAL MOTION FURNITURE Catalyst Flip Table

The ultimate in motion furniture employing our exclusive flip mechanism, using a twin locking system.

This flip-top range is so strong we back it with a 10 year guarantee.

- · Flip top
- · Locking castors
- · 25mm tops
- · Available in white or oak
- · Stackable
- · Space effective
- · Incredibly strong
- · Linking latches included
- · Frame in white powder coat
- · Polished alloy feet

1500W x 750Dmm

\$599

1800W x 750Dmm

\$699

& colours available





Flip Table Connector (Closed) Included Free



Elwood Conference Table

- · Black or white powder coated frame
- Priced with white or oak 25mm tops
- · Other colours and sizes available

1800W x 900Dmm

\$1.100

2100W x 900Dmm



Yarra Conference Table

- Priced with white or oak tops 25mm thick
- Other colours and sizes available

1800W x 1200Dmm

\$2.018 210304

2400W x 1200Dmm

Catalyst Folding Table

- · Strong economic folding table
- Available in Beech or Parchment tops
- · Black metal frame

1500W x 750Dmm

1800W x 750Dmm

1800W x 900Dmm

\$310





ACTIVE RANGE

Flexibility is the key to an efficient and fun working environment, which not only stimulates the mind, it stimulates the body. This range offers a flexible back which moves with the body to provide support.



The Active tables have been designed to be reminiscent of the Scandinavian look.

- · White laminate tops
- · Oval beech legs





Polypropylene reinforced with glass fibre, suitable for indoor or outdoor.











Fibreglass reinforced polypropylene. UV treated for outdoor use

\$187



Polypropylene fibreglass reinforced with aluminium legs. Indoor/Outdoor.

0000000 0







\$131



Aspen Chair

Polypropylene fibreglass reinforced with aluminium legs. Indoor/Outdoor.





\$147



Corio Chair

Vinyl upholstered seat and back, Chrome legs, Indoor. Black.

\$247



Function 3000 Chair

Powder coated steel frame, upholstered seat and back. Black.

\$142



Harbour Chair

Powder coated metal chair. Indoor/Outdoor.

S163 406141



Harbour Chair with Timber

Glavanised & powder coated frame with timber seat. Indoor/Outdoor. **\$177**



Polypropylene stackable chair. White, Light Grey

\$69



Oxford Chair

Solid timber beech with upholstered seat. Stained Wenge. Indoor use only.



Newport Chair

Solid timber beech. Stained Wenge. Indoor use only.

\$306



Polypropylene reinforced with glass fibre, suitable for indoor or outdoor.













Polypropylene fibreglass reinforced. Indoor/Outdoor.







406188



Carlie Bar Chair

Fully welded stainless steel legs with teak slats.

406151

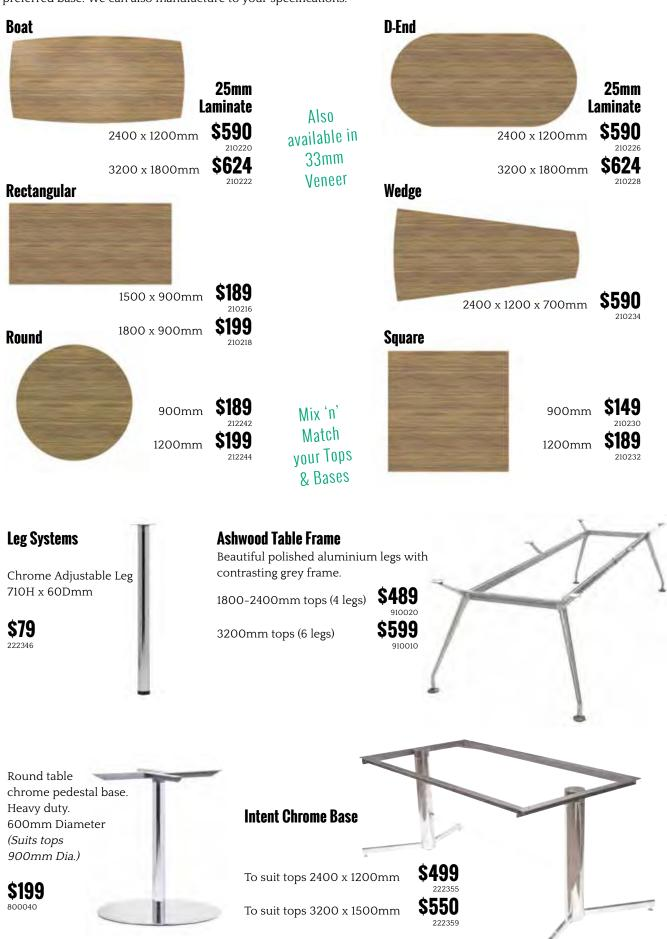


Corio Stool

Upholstered seat and back. Chrome legs. \$317 Indoor use only. 406156

MEETING TABLES

Progressive are pleased to offer our flexible range of meeting tables. You can choose any top and match it to your preferred base. We can also manufacture to your specifications.



ABLES

MEETING TABLES

This collection of tables has been selected on the basis of value, durability and functionality. Our buyers have not forgotten form in their search for the best value commercial meeting and visitor furniture. Each selected piece represents excellent value for money.





- · 1000mm diameter
- · Polished chrome base
- e \$349

Beech 910040 Parchment 910042



- · 25mm solid tops in white or oak (other colours available P.O.A.)
- Black or white powder coated frames



2100L x 900Wmm

1800L x 900Wmm

2400L x 1200Wmm

\$899

\$945

\$1,180



Invictus Round Meeting Table

- 25mm solid tops in white or oak (other colours available P.O.A.)
- Black or white powder coated legs
 900mm dia.
 1200mm dia.

\$799

\$899

216182



Commercial Metal Square Leg Table

- 25mm solid tops in white or beach
- $\cdot\;$ Black or white 40mm steel tube legs
- · Other colours and sizes available P.O.A.

1500W x 750Dmm

\$299

1800W x 900Dmm

\$329



18mm laminate top over powder coated metal frame.

1500L x 750Wmm

²¹⁶²¹⁰ \$569

S469

1800L x 900Wmm

2100L x 900Wmm

\$625



/custom made board room tables

Progressive design and craft beautiful board room tables to meet your needs. Being a bespoke manufacturer we can provide the perfect boardroom table in any material or style.













- 2/ 4/
- 1/ Modulas boardroom2/ Timber veneer tables3/ Huge range of bases4/ Sun Square boardroom

BOARD ROOM TABLES

INSERT BOARDROOM TABLE

· Available in timber veneer, with your choice of timbers and size P.O.A.





- · Timber veneer
- · Unique timber base
- · Shown with optional No 2 Powerdock
- · 2400W X 1200Dmm



Australian timber veneer

- Base designed to house data & electrical
- · 3000W x 1200Dmm



EXCEL Boardroom Table

- · Designer chrome frame
- Laminate top with feature inlay of black glass
- Can be made to any size or colour configuration



4500W x 1600D x 720Hmm



BOARD ROOM TABLES



IVANHOE BOARDROOM TABLE

This range is available in a huge range of colours and sizes.

- · White or oak top
- · 2400W x 1200Dmm

COMMERCIAL LAMINATE BOARDROOM TABLE · 25mm top and sides · Available in all standard laminate colours

· Available in all standard shapes

· 720H x 1800W x 900Dmm

· 720H x 2400W x 1200Dmm

· 720H x 3000W x 1200Dmm





\$555

\$720

210040 \$1.010

210050



- · Timber veneer
- · Leather inlay



EXPANDABLE BOARDROOM TABLE

Allows you to increase your meeting room capacity as required, with a 600mm extension piece.



· 2700 - 3300L x 1500Dmm \$1,359 210096

· 3000 - 3600L x 1600Dmm **\$1,485** 210097

OPTIONS: Board Room Table Tops can have various shapes and sizes



POWER & DATA MANAGEMENT Powerdock 1

Now available on all of our Australian Made tables. Soft wiring adapter comes complete with: 4 x power points 4 x data cutouts 1 x soft wire lead 284H x 138Wmm





Powerdock 2

- · 1000mm x 90mm
- Single sided access for multiple users
- · Supplied with -
 - 4 double power points
 - 8 data cutouts
 - Soft wire lead



COFFEE TABLES

Rome Glass Coffee Table

- · Toughened glass on metal base
- · Available in black or white glass



450H x 600W x 600Dmm





450H x 1200W x 600Dmm

\$399



Round Coffee Table

- Stainless steel base
- Available in oak, beech and white tops
- 600D x 455Hmm



218220



- **Coffee Table**
- · Australian Made True Timber Veneer
- Available in all standard colours

400H x 600W x 600Dmm

218210



Coffee Table

- · A new look for tables
- · Available in all standard laminate colours
- 5 year warranty

450H x 1200W x 600Dmm

218098



Coffee Table

- · Available in all standard colours
- · Incudes Magazine Shelf
- · 5 Year Warranty
- 450H x 600W x 600Dmm
- · 450H x 900W x 600Dmm
- · 450H x 1200W x 600Dmm

\$249 218010

\$290



Lily Coffee Table

 Timber Construction

600H x 600W x 600Dmm



Cubist Coffee Table

· Timber Construction

600H x 600Wmm

MONITOR ARMS

1500 Series Monitor Arms

The 1500 monitor arms are ideal for workstations backing onto screen dividers.

- · 10kg per arm weight rated
- · Suits monitors 10" 30"
- · 435mm arm reach
- · Up to 340mm height range
- · Internal cable management
- Clamp & grommet (permanent) kits included
- · Black finish



1500 Series Single Arm

\$169 509014 1500 Series Double Arm

\$199

2000 Series Monitor Arms

The 2000 Series is a fully featured product.

- · 5kg per arm weight rated
- · Suits monitors 10" 27"
- · 500mm arm reach
- · Up to 480mm height range
- · Cable management
- · 1 x USB charger point
- 1 x head phone point
- · White finish



Elevate Desktop Riser

A cost effective option for changing a static work surface into an ergonomic dynamic platform.

- · Height adjustable 150 500mm
- · 25kg weight capacity
- · Gas articulated
- · Available in black or white

 \cdot Small - 680W x 590Dmm

\$489

· Large - 890W x 590Dmm

\$**519**509102



MONITOR ARMS

Clover Sit/Stand Work Surface Solution

This Australian made cost effective system incorporates a monitor arm. System and electric adjustable height work surface.





Clover Freestanding

The Freestanding Clover simply sits on any surface — No installation





Clover Fixed

Fixed position Clover, you nominate either clamp or permanent mount.







Double

\$1,489

Bluetooth Operable

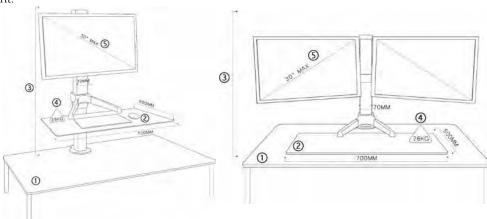
Bluetooth connectivity software is included. Control all functions the way you want.



Mouse Operable



Dimensions



VISUAL COMMUNICATION

LUMIERE MAGNETIC GLASS

CONTEMPORARY – alternative to traditional whiteboards highlighted by the translucency and elegance of premium glass.

QUALITY – toughened safety glass, nonporous surface will not ghost or stain and works with standard dry-erase markers.



MAGNETIC GLASSBOARD - WHITE

Lumiere Magnetic Glassboard - white 900 x 600mm \$299 502570

Lumiere Magnetic Glassboard - white 1200 x 600mm \$449 502573

Lumiere Magnetic Glassboard - white 1200 x 900mm \$569 502572

Lumiere Magnetic Glassboard - white 1500 x 900mm \$679 502574

Lumiere Magnetic Glassboard - white 1800 x 1200mm \$999 502576

Lumiere Magnetic Glassboard - white 2100 x 1200mm \$1,119 502578

Lumiere Magnetic Glassboard - white 2400 x 1200mm \$1,344 502580

CLARION MAGNETIC GLASS BOARDS



Features:

- · Toughened 4mm Safety glass
- · Polished edge with rounded corners
- · Magnetic surface
- · Includes glass pen tray
- · Lifetime warranty on erasing surface.
- · Installation Service available

MAGNETIC GLASSBOARD - BLACK

Lumiere Magnetic Glassboard - Black 1200 x 600mm

Lumiere Magnetic Glassboard - Black 1800 x 1200mm (2)

 Free pack of fluro markers with Veach BLACK magnetic glassboard



\$455 502582

\$1,179 502584

'EDGE' ARCHITECTURAL FRAMED WHITEBOARDS

Specifically created for the architectural and commercial designer market. The Visionchart EDGE LX7000 frame provides a stylish ultra slim frame for communication boards that enhances any modern office or workspace.

Satin silver edgeless frame with rear mounting split brackets completely hide all fixtures from the board face providing a totally clean and visually appealing look.

12 standard sizes available however panels can be any size up to 3000 x 1200mm. Our low profile 3mm edge boards can be mounted side by side, virtually seamlessly to create a communication wall.

Whiteboard panels can be matched with any notice board or material panel required also using the EDGE LX7000 slim frame to fully integrate with your office décor.

1500 x 900mm \$498 502108 1500 x 1200mm \$515 502110

1500 x 1200mm **\$515** 502110 **\$574** 502112

1800 x 1200mm \$595 502114

2000 x 1200mm \$649 502116

2100 x 1200mm \$685 502118

2400 x 1200mm **\$754** 502120 **\$884** 502122



VISUAL COMMUNICATION

Communicate Magnetic Whiteboards

Excellent hardwearing magnetic surface for general use applications. For use with drywipe pens. Can be mounted landscape or portrait. Aluminium frame, concealed corner mounting supplied with pen tray and fixings. Surface guaranteed for 8 years

- 4 free coloured magnets with every board
- Ideal for all lighter to medium whiteboard writing users

\$59 502000 600 x 450mm

\$99 502020 900 x 600mm

\$158 502030 1200 x 900mm

1500 x 1200mm **\$255** 502073

1800 x 900mm \$269 502059

1800 x 1200mm \$329 502060

2400 x 1200mm \$374 502075

3000 x 1200mm **\$479** 502076



PLUS Electronic Copy Boards

2 screen COLOUR

One touch COLOUR print One touch save to USB

Plus ECB screen

1300 x 910mm **\$2,250** 502552

1800 x 910mm \$2,555 502550

Inclusions:

HP Desk Jet colour printer & Wall mount brackets ** Floor stand optional extra

Plus ECB screen



Mobile Corporate

BETTER. Stylish corporate look with quality magnetic whiteboard surface. Tubular steel construction in Pearl Silver powder coated finish. Unique locking mechanism, strong lockable castors. 8 year surface warranty.

1200 x 900mm

\$545 502522

1500 x 900mm

\$599 502072 1500 x 1200mm

\$639 502520 1800 x 1200mm





\$489 502521

Flipchart Standard

Our most popular flipchart tripod stand with magnetic whiteboard surface. Comes with bonus 20 page flip chart pad, 4 pack pens, and magnetic whiteboard eraser. Optional carry bag available.

Flipchart Standard

1035 x 670mm (board)

\$230 502092







Felt Boards

Quality wool felt over bioboard with aluminium frame. Mounts through the corner with fixtures supplied.

- · Standard colours: Royal Blue and Grey
- Additional felt colours add 30%
- 7 standard sizes
- For 1 off special sizes go to next largest and add \$20
- For 3 boards or more next largest size price





Felt Board Royal Blue 900 x 600mm Felt Board Grey 900 x 600mm Felt Board Royal Blue 1200 x 900mm Felt Board Grey 1200 x 900mm Felt Board Royal Blue 1500 x 900mm 1500 x 900mm Felt Board Grey Felt Board Royal Blue 1500 x 1200mm 1500 x 1200mm Felt Board Grey Felt Board Royal Blue 1800 x 1200mm Felt Board Royal Blue 2400 x 1200mm 2400 x 1200mm Felt Board Grey

\$89 504102 \$159 504104 \$159 ₅₀₄₁₀₆ \$189 504108 \$189 ₅₀₄₁₁₀ \$199 ₅₀₄₁₁₂ \$199 504114 \$255 ₅₀₄₁₂₀ \$365 504124 \$365 504126

\$89 504100

VISUAL COMMUNICATION

Communicate - Communication Room Dividers

Functional and very versatile room dividers. Create any workspace, meeting area required. Units can be linked together, form any shape. Link as many units as you like.

- Double sided Magnetic whiteboard one side, grey pinnable fabric board the other.
- Large lockable 90mm castors
- Supplied with 2 adjustable flipchart hooks & magnetic pen holder.

Communicate Room Divider – 1800 x 900mm Room Divider - Connector Kit (joins 2 together)

\$655 500010 **S39** 500012











Core Wave Screen

Create stylish privacy in seconds with the new modular screen system. Made from a light bronze tinted ribbed polycarbonate, filtered light is able to past through to brighten work areas but still provides functional privacy.

Join as many straight and curved panels together to create flexible work spaces. These screens allow you to create not only straight and L shape partition but also unique wave, curved and even circular walls and room dividers.

- Screen size (H)1603mm x (W)806mm
- Powder coated steel frame
- Each screen weighs approximately 10kg.

Modular Wave Screen Curved 1600x800Wx400Dmm

Modular Wave Screen Straight 1600x800Wx400Dmm

\$359 500016

TX Notice Cases - Weather Resistant The ideal display case for outdoor

- Unique water resistant design with internal rubber seal
- No visible hinges internal pivoting design
- Aluminium frame in satin silver finish, 50mm face
- Back board in Bulletin board cork
- Magnetic whiteboard surface can also be supplied. Please add \$40 + gst
- · For added integrity the back of each case is laminated

TX Notice Case cork background (4-A4's) 590 x 760mm

TX Notice Case cork background (6-A4's) 590 x 1080mm

TX Notice Case cork background (9-A4's) 820 x 1080mm

TX Notice Case cork background (12-A4's) 1050 x 1080mm





- Supplied with 3mm safety glass with grooved finger slots for easy opening
- Self fitting lock and key
- Space between background and the glass is 24mm
- Mounting kit supplied
- Glass doors are pre-inserted into the frame .. ready to install
- Simple installation with reverse mounted aluminium battens



Be Noticed Silver 2 Door, Grey pinnable fabric 1220 x 915mm $$595$_{505208}$ Be Noticed Silver 2 Door, Grey pinnable fabric 1525 x 915mm

1220 x 915mm Be Noticed Silver 2 Door. Cork

1525 x 915mm Be Noticed Black 2 Door, Cork

\$785 ₅₀₅₂₁₄

GESSORIES

VISUAL COMMUNICATION



Electric Projection Screen with IR Remote

· 1830H x 1830Wmm

\$1,245

· 1850H x 2440Wmm

\$1,698



Projector Stand

· Adjustable height

\$299

106046



Multi Media Trolley

· Adjustable height

\$387

10604

ORATOR LECTERN

SENATOR AL2000 LECTERN

- Space for audio-visual control systems
- Designed & built in Australia
- Available in black, silver & gold
- Range of microphones available
- · Digital clock
- Range of colours, fabrics and custom made front panels



STYLE LECTERN

- Height and tilt adjustable top
- · 2 shelves
- Powder coated steel fascia
- Top & shelves in Beech finish

\$399



- LLD IIgitt
- · Lockable wheels
- · 1205mm High
- Worksurface area
 600W x 400Dmm



\$449

SNAP ACOUSTIC SCREENS

These new screens absorb 85% of ambient noise. The unique zip joining system allows you to expand the span and create any number of divided space shapes.

· 28mm thick



Copper Sand Silver Graphite Marine



Bank of 3

· 1650H x 1820Wmm \$1,195



If you use a single panel stand alone, you require an additional T Leg.

T Leg

\$46 500124



· 1650H x 600Wmm **\$3**

\$398 500122



SCREEN SYSTEMS

Free Standing Budget Partitions

- · Available in rim trilogy one 42 colour pallete.
- · Other size options available.







\$325

\$399

500112 \$485









DESK MOUNTED SCREENS

Budget Desk Mounted Screens



Economical 30mm thick screens which clamp onto your desk. Available in rim trilogy one.

• 500H x 700Wmm \$218

• 500H x 1200Wmm \$225

• 500H x 1500Wmm \$239

• 500H x 1800Wmm \$255





Straight Screen incorporating vertirail technology which allows hanging of the full range of accessories. Available in a range of different powdercoats, fabrics & size options.



Add the "wow" factor to your office by exploring mid mounted and curved vertiscreen options.



· 450H x 1500Wmm

· 300H x 1500Wmm

· 600H x 1800Wmm

· 450H x 1800Wmm

· 300H x 1800Wmm

\$495 500800 \$455 500802 \$399 500804 \$515 500806 \$459 500808

\$409 500808 \$439 500810







Pencil Holder \$42

22234




Lever Arch File Holder

\$68

/tailor made reception desks

Progressive customises designs to suit your needs. Our professional design team will walk you through your spatial, material and aesthetic requirements. Once the big decisions are made our craftsmen create your unique reception desk. We look forward to designing your reception area with you.













1/	2/
3/	
5/	

- 1/ Impression
- 2/ Waterman
- 3/ Pepsico
- **4/** 24/7
- 5/ Full reception areas
- 6/ Specialised receptions

RECEPTION DESKS

Our reception desks are designed to allow for total personalisation. Manufactured utilising the latest technology our units will stand up to the toughest commercial environment. Create an instant and lasting impression of your business.

Curve Reception Desk

Complete with Teak inlay and work top Caesar stone hob 3360W x 1120D x 1150Hmm







Elegant Reception Desk

Complete with Teak inlay and work top Caesar stone hob 2200W x 1145D x 1150Hmm



Poise Reception Desk

White desktop Caesar stone hob

2200W x 950D x 1113Hmm





Valet Reception Desk

Ideal for retail environment 2 lockable drawers Caesar stone hob



880W x 690D x 1150Hmm

\$1,649 Grey 208158







RECEPTION DESKS

Cubist Reception Desk


Cutting edge technology meets the highest standards of quality. $3000W \times 750D \times 1150H \text{ mm}$

High quality 2 pack polyurethane finish, this range is a bespoke product that can be made to your specific requirements including colour and style.

From

\$5,900





Martin Reception Desk

Our new Martin range uses pressed grain timber laminate to give the look and feel of real timber whilst providing a strong scratch resistant surface.

3100W x 810D x 1150Hmm











Marble Reception Desk

Finished in marble look melamine this is a classic look without the price tag.

2100W x 840D x 1150Hmm



RECEPTION DESKS

Stone Reception Counter

Striking new design bringing together a range of designer materials.

- · Created marble stone
- · 2 pack painted panels
- · Parchment top
- · Left or right hand
- · 2750W x 950D x 1150Hmm







Malaboo Reception Desk

Style at an unbelievable price.

- · Created marble top
- · 2 pack painted panels
- · Parchment top
- · 2500W x 950D x 1150H mm
- · Left or right hand

\$2,674

Atom Reception Desk

Designed for the smaller reception area, but boasting a big presence.

- · Created marble top
- · 2 pack painted panels
- · 1800W x 850D x 1050H mm







Angled Reception Desk

- · Available in all laminates
- · Available in a range of sizes
- 1800 x 1800mm
 (2000 x 2000mm with overhang)







Our new Select range of reception desks allow for a range of laminates to interface with aluminium stripping. A unique finish to make the first impression count. 2100W x 750D x 1150Hmm



Smart Reception

The combination of jarrah and zinc works laminate produce a clean look which is cost effective.

- Available in all standard laminates
- Made to order
- Range of sizes available 2300W x 750D x 1150Hmm



Radial Reception Desk

Unbelievable value for this unique design.

- · Available in all laminates
- Available in a range of sizes
- · 1800 x 1800mm (2000 x 2000mm with overhang)







Marlin Reception Desk

A stylish and economical reception desk.

· 2100W x 750D x 1100Hmm

208126

Marlin Return

· 1100W x 600D x 900Hmm

Chilli Reception Desk

- · Available in beech/cherry/white/redwood options, over charcoal
- 25mm construction
- 1800W x 750D x 1150Hmm















Timber 730002

/break out chairs



4 Leg Swivel 730012



Pedestal 730014

Timber 730016









Marc Seat Timber Base 730024



Frida Seat Timber Base 730026




Pierre Seat Timber Base 730016



Vincent Chair Timber Base 730022











Courbet Work Pod 730034





Monet Lounge Double 730030

Monet Lounge Single 730028







/ottomans

So many shapes, so many colours. Let your imagination run wild.











/acoustics

Art meets practical sound absorption through the use of our synthesis Panels. Light weight with a huge range of colours, shapes and applications. We work with our customers to create beautiful solutions.






























MATERIAL SELECTION

STANDARD LAMINATE RANGE



Aqauamarine

Just Rose

MATERIAL SELECTION

FABRIC 1

Most of our chairs are AUSTRALIAN MADE, consequently we can offer a huge range of fabrics and colours. Our Fabrics are of commercial quality and meet the rigorous standards set by our quality control systems. All prices quoted in our catalogue are based on the 'Fabric One' price.



Access Birch

Access Linen



Access Sapphire




Access Teal



FABRIC 1 - PRINCIPAL: Vinyl Range














Ink Jungle Latte Mocha Steel

FABRIC 2 - LAINE: Rave Range

Most of our chairs are available in any fabric choice. The higher the level of fabric, the greater the premium, however they offer a broader range of style, finish and patterns. Please ask our consultants to provide pricing or show you other ranges from our huge selection. Environmentally friendly, heavy duty commercial fabric. 100% Nanosoft Polyester with a 4 leaf rating.























ENVIRONMENTAL

FABRIC 3 - LAINE: Focus Range





















Focus 010



Focus 001 **FABRIC 3 - LUSTRELL: Mock Croc**





Onyx



Latte








Ask about our corporate fabrics that can be designed to match your image. We can even incorporate your logo.



design build & fit out

Moving or renovating your office? Then let Progressive Corporate help you.

We've been designing, building and fitting out quality offices for over 30 years. Our in-house design team will provide the first step in designing elegant solutions for your space and people requirements. Our Design Fulfilment and Project Management covers all aspects of Office Design, Construction and Fitouts, from small offices to complex and major layouts.



Visit our huge showroom to view our extensive range of office furniture and discuss your needs.



/ head office / showroom

ABN 97 574 967 048

1 Forbes Close, Knoxfield VIC 3180 Phone: 9761 7833

sales@progressiveoffice.com.au

To view our full range of office furniture visit us at:

www.progressiveoffice.com.au